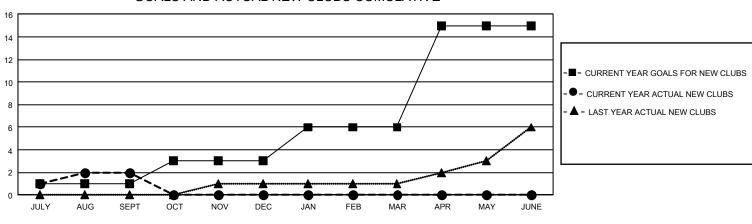


## GAT MONTHLY MEMBERSHIP PROGRESS REPORT

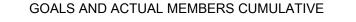
## GMT Constitutional Area 4, Group G

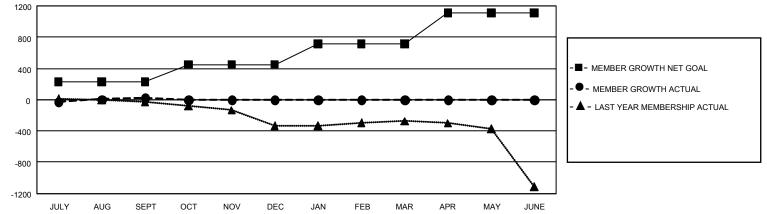
REPORT DOES NOT INCLUDE CLUBS IN UNDISTRICTED AREAS.

Clubs				Members			
RESULTS FOR 2024-2025				RESULTS FOR 2024-2025			
QUARTER	NEW CLUB GOAL	NEW CLUBS	DROPPED CLUBS	QUARTER	EMBER GROWTH NET GOAL	MEMBER GROWTH ACTUAL	DROPPED MEMBERS ACTUAL (including transfers)
JULY/AUG/SEPT	- 3	2	7	JULY/AUG/SEPT	227	528	413
OCT/NOV/DEC	6	0	0	OCT/NOV/DEC	223	0	0
JAN/FEB/MAR	9	0	0	JAN/FEB/MAR	267	0	0
APR/MAY/JUNE	27	0	0	APR/MAY/JUNE	393	0	0









DROPPED CLUBS: 7		191 CLUBS OF 1,052 ADDED 1 OR MORE NEW MEMBERS	GENDER DISTRIBUTION		
			MALE	15,863 (75.68%)	
			FEMALE	5,095 (24.31%)	
DROPPED MEMBERS			NON BINARY	3 (0.01%)	
DECEASED 48			PREFER NOT TO ANSWER 0 (0.00%)		
CLUB CANCELLED 1 OTHER 362		CLICK HERE FOR	TOTAL FAMILY UNIT MEMBERS 0		
TOTAL	411	CUMULATIVE MEMBERSHIP DATA	FAMILY MEMBERS PAYING HALF DUES 0		